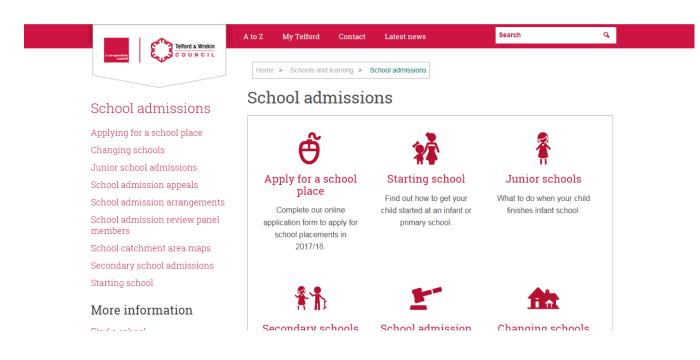
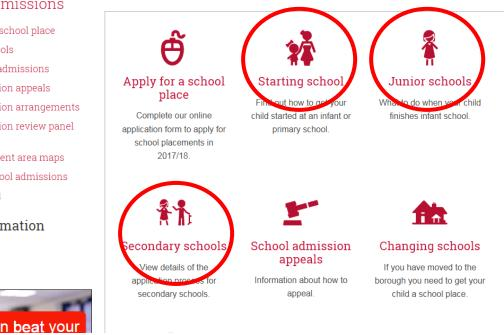
Applying for a school place for 2017/18.

1) Firstly, you will need to visit the admissions website. www.telford.gov.uk/admissions



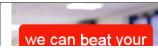
2) If you would like information in regards to schools please visit the webpage that applies to you. Each website will contain an information booklet and mini guide.



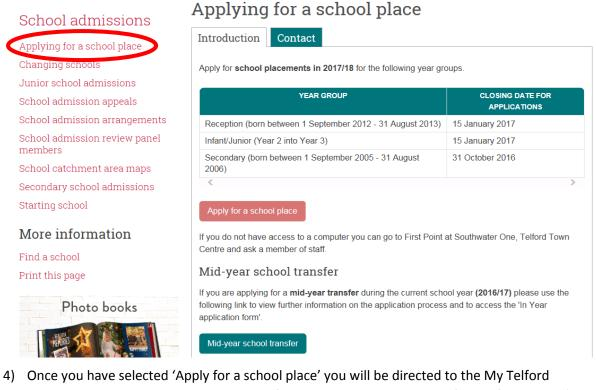
School admissions

Applying for a school place Changing schools Junior school admissions School admission appeals School admission arrangements School admission review panel members School catchment area maps Secondary school admissions Starting school More information

Find a school Print this page



3) When you come to applying you can apply via the 'Apply for a school place' page. Alternatively, while you are visiting the webpage's (Starting school, Infant to Junior, Secondary schools) you can go via 'How do I apply'.



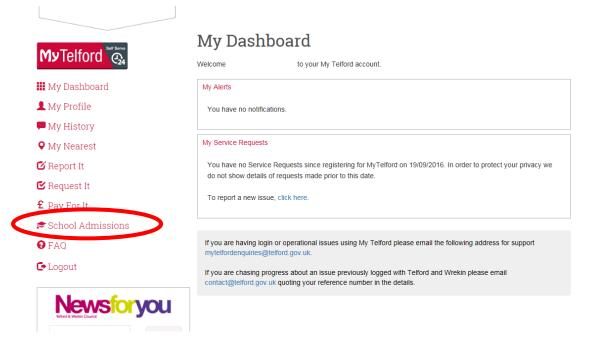
4) Once you have selected 'Apply for a school place' you will be directed to the My Telford page. You will need an account on My Telford to access the application form. If you haven't done already, you will need to register.

View	a history of your requests, track their progress and get local services a information based on your address.
G	Login with your MyTelford or Everyday Telford account. If you sign with your Everyday Telford account it will be upgraded to a MyTelford account that can be used to sign into both the app and this site.
	ername
Pass	word
Pa	ssword gin Register Forgot Password
	are having login or operational issues using My Telford please email ving address for support mytelfordenquiries@telford.gov.uk.
	are chasing progress about an issue previously logged with Telford a in please email contact@telford.gov.uk quoting your reference numbe

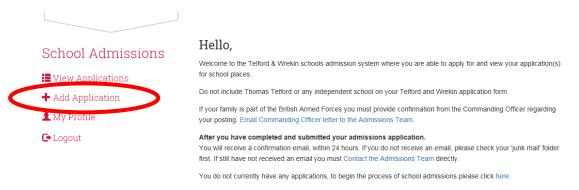
5) You will then complete the following...

Password	
	Password must be at least 8 characters long and contain letters, numbers and 1 speci character.
Confirm Password	
Memorable word	More in
	Your memorable word must be between 8 and 20 characters long.
Title	Mr
First Name	
Last Name	
Date of Birth	H
Home Phone No.	2
	Home phone number must contain digits only.
Mobile Phone No.	٥
	Mobile phone number must contain digits only.
	Please enter your postcode to find your address.
Post Code	
	Find Address

6) Once completed you will come to the My Telford homepage. You will see School Admissions on the left hand side. Please select.



7) My Telford will ask you to log in again to go into the online application system. To create your application you will need to select `Add application' on the left hand side.



The system will then ask you to update your profile before you can make the application.
 When you click on the `click <u>here</u> to update your profile' it will ask the following:

Before You Apply				
Please answer the following qu	lestion before you star	t the schools admiss	sion process.	
Who Do You Pay	Please Select			~
Council Tax To?				

Please select which one applies to continue. You wont be able to continue this application if you <u>do not</u> pay council tax to Telford & Wrekin. Select save then continue to `add application'.

9) The application will question your parental responsibility. If you do not have parental responsibility you will need to ask the guardian that does to complete the application. If you have joint responsibility you will need to state that yourself and person you share responsibility with are happy for the application to go ahead. After selecting which applies

School Admissions	Apply for School Admission You must have parental responsibility for the child you are completing the Schools Admission application on behalf of.		
* *			
🕇 Add Application	What is your parental responsibility?	Please Select	~
L My Profile	responsibility .		
⊡ Logout			

to you, the system will ask you whether the child is looked after by the authority (child in care). Please answer Yes if this applies to you.

10) Child detail section asks for the child's details and what type of school place are you applying for.

Child Detail	
Gender	~
Child's date of birth	
What type of school place are you applying for	~
Enter the Full Legal Name of the Child	below.
Child's forename	
Child's middle name(s)	
Child's surname	

11) The address selection asks for your current address.

Address	
	Please enter your postcode to find your address.
Post Code	
	Find Address
Select Property	~

12) Current school or setting asks where your child currently attends whether it be nursery or school.

School Related		
Current School or Setting		
Please enter the provision your child cu	rrently receives (if any).	
Current school/setting	School	~
Local authority	Telford and Wrekin	~
School child currently attends	Apley Wood Primary School	~

13) The next section asks whether the child has a statement of Special Education Needs or an Education health care plan. Please select.

Education Health Care Plan/Statement of Special Education Needs		
An Education Health Care Plan or a Statement of Special Education Needs (EHC Plan or SEN) is for a child or young person aged up to 25 who needs more support than is available through special education needs support.		
Does your child have an EHC Plan/SEN?		
Same Year Siblings		
Please complete if your child has a sibling born in the same school year. You need to complete a separate application for each individual child in the same year group.		
Will you be applying for another No V		

The section below asks if you will be applying for another child in the same year group so that we are aware of the sibling connection. If you are applying for more than one child you will need to complete separate applications for each one.

14) The next part is to select your school preferences. To note, in the banner you will see your catchment school. You can have up to three school preferences, to add more preferences please select the button '+ add next preference'.

School Preferences	
The Child's address is in the catchme	nt area for the following schools
Local and Neighbouring Schools To choose from a list of frequently sel fields below.	ected schools within Telford and Wrekin (and neighbouring areas) use the two
Local Schools	
Local authority	<please select=""></please>
Select school	Please Select 🗸
Can't find school in list above?	
Reasons for Preference - select all	options that are relevant to this school
	Sibling at school
	Medical
	Parent employed at school
+ Add Next Preference	Other reason
You must select at least one school b	efore you may continue.
	Cancel Continue

15) On the next screen you can see which schools you've selected for example, Charlton and Hadley learning community have been selected here. If you want to change the preference order you can use the up and down arrows on the left side of the boxes. When you save this page you are saying you want those schools you have chosen and that you want them allocated in that order. Please make sure you also read the terms and conditions and tick agree to continue.

Data Protection

Information you provide is collected in compliance with the Data Protection Act 1998. It will be used to allocate school places, and may be shared with other Local Authorities and Schools with whom the child may become associated, the DCSF and other officers in the Education Service. For further details please read this Information.

School Preferences

If you wish to change the order of your school preferences, simply click the arrow buttons to the left of the schools to reorder on the list below. If you are happy with the order of your school preferences click Finish.

Altering Your Preferences/Details

If you wish to edit your application and change your preferences while the round is displayed as open, please click the 'back' button below. Once the round status shows as closed you will be unable to change your preferences unless there is a substantial change of circumstances and you will need to contact the admissions team directly. Contact the Admissions Team.

⑦ ④ 1 Chariton School

④ ④ 2 Hadley Learning Community - Secondary Phase

Terms and Conditions

Details that you give on this application form may affect the outcome of your application. Details of your child's home address are particularly important, and all information may be checked by the LA. Any place offered may be withdrawn by the LA if your application is found to be fraudulent or intentionally misleading.

For further information regarding Telford & Wrekin sharing your/your family's personal information please click here.

Change of address

I undertake to notify the Admissions Team if I change my address before the 23 January 2017.

Certify that

I understand that Telford and Wrekin Council (T&WC) collect personal information on me/my family to enable T&WC to provide support services which will benefit me as an individual and/or my family.

16)

On clicking finish your application will be submitted. You will have an acknowledgment email and also you can see your submission via your My Telford profile.